photomultiplier HV base HV3820CN data sheet



1 description

The HV3820CN is a compact photomultiplier HV Base operating from a low voltage supply (+5 to +15 V). It incorporates a negative HV supply and a CW multiplier that directly supplies voltages to the photomultiplier electrodes. The HV Base is intended for use with 10-stage, 38 mm hardpin photomultipliers for applications requiring up to -2000 volts and ac coupling.

The unit is housed in a screened cylindrical metal enclosure. Threaded mounting bushes are provided. The signal is accessible via a 0.5 m length of shielded RG174U cable and is ac coupled.

The photomultiplier operating voltage is set by using any one of three programming options as shown in section 8.

2 applications

The HV3820CN is designed for use in the following operating modes:

- current measurement (analogue)
- pulsed light
- photon counting

3 features

- compact
- no high voltage cables
- low noise
- low power consumption
- linearity limited only by photomultiplier performance

4 specifications

supply voltage	V	+5		+15
control voltage	V	+0.1		+2.0
output high voltage	V	-100		-2000
output (anode) current	μΑ			200*
supply current at +5 V;				
for anode current = 0 μA	mA		1.5	
for anode current = 100 μA	mA		6.5	
supply current at +12 V:				
for anode current = 0 μA	mA		1	
for anode current = 100 μA	mA		5	
line regulation	%/V			0.01
anode load regulation:				
for anode current 0 - 100 µA	%			0.01
temperature coefficient	%/°C			0.02
switch-on time	S		0.2	
switch-off time	S		30	
anode ripple:				
for anode load = 10 k Ω 22pF	mV(p-p)		1	
weight	g		32	

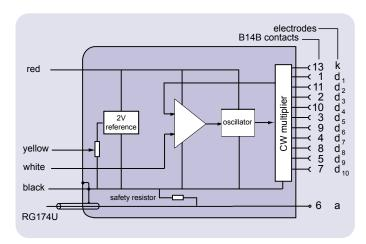
^{*}Subject to photomultiplier limit



5 ratings

supply voltage control voltage	V	4.5	18 3
temperature (operating):	v	U	3
at 93% RH, non-condensing	°C	-40	60

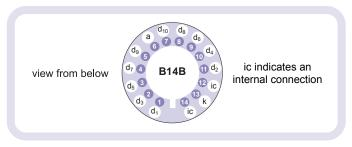
6 schematic diagram



voltage distribution

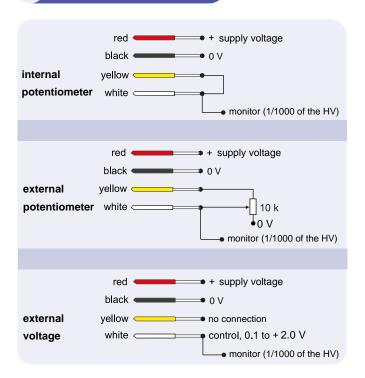
The photomultiplier pin configuration for this HV base is given below. The voltage distribution for an applied HV of V volts is shown in the table. Note that an anode load resistor is not included.

A $10M\Omega$ safety resistor is connected between the anode and ground to maintain the output close to 0 V.



2/12 V	1/12 V	 1/12 V	1/12 V	

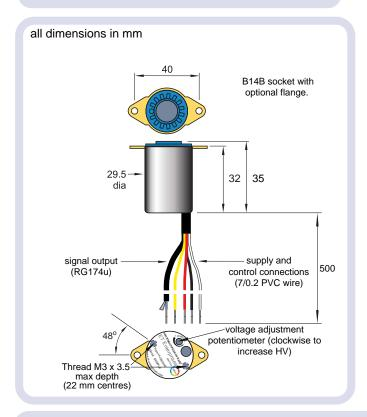
8 programming options



9 dimensions and photomultiplier options

The HV3820CN series HV base can be used with the following photomultipliers:

9102B, 9845B, 9902B 9903B and 9972B



10 linearity

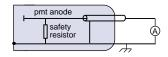
Linearity performance is dependent on the particular photomultiplier being used with the HV Base. It is measured as the % deviation in either peak pulse current, or average current, depending on the mode of operation.

Please refer to the corresponding photomultiplier data sheet for further information.

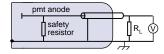
11 output configuration

The pmt anode in the HV3820CN HV Base is internally grounded via a 10 $M\Omega$ safety resistor. Depending on the mode of operation, the output circuitry should be configured externally as shown in the example configurations below. For dc and scintillation applications R_L is typically 100 $K\Omega$, but for fast pulse applications R_L would normally be 50 Ω . In the latter case an internal 50 Ω matching resistor can be fitted (to special order).

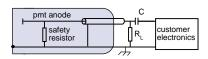
a) dc current output



b) dc voltage output



c) ac coupled output



C = external coupling capacitor R₁ = external load resistor

12 ordering information

item	ordering code
without flange	HV3820CN
with flange	HV3820CNF

13 warning

High voltages generated by these products present an electrical shock hazard and appropriate precautions must be taken.

Installation must be by qualified personnel and operation must remain within the specified ratings.

All units are despatched with the internal potentiometer set to zero.

Do not operate outside the quoted ratings of the HV3820CN or those of the photomultiplier. This may result in loss of performance, permanent damage, or both.

ET Enterprises Limited

45 Riverside Way Uxbridge UB8 2YF United Kingdom

tel: +44 (0) 1895 200880 fax: +44 (0) 1895 270873 e-mail: sales@et-enterprises.com web site: www.et-enterprises.com

ADIT Electron Tubes

300 Crane Street Sweetwater TX 79556 USA tel: (325) 235 1418 toll free: (800) 399 4557 fax: (325) 235 2872 e-mail: sales@electrontubes.com

web site: www.electrontubes.com

an ISO 9001 and ISO 14001 registered company

The company reserves the right to modify these designs and specifications without notice. Developmental devices are intended for evaluation and no obligation is assumed for future manufacture. While every effort is made to ensure accuracy of published information the company cannot be held responsible for errors or consequences arising therefrom.

